COUNTY OF SAN MATEO



FY 2022-23 Mid-Year Financial Report

February 2023









"Hope sees the invisible, feels the intangible, and achieves the impossible"

- Helen Keller





Working Toward Functional Zero



NAVIGATION CENTER



COAST HOUSE SHELTER



EL CAMINO HOUSE



SAMARITAN HOUSE



CASA ESPERANZA



SHORES LANDING

Working Toward Functional Zero



Recovery Initiative Highlights

- Summer enrichment program expansion
- Economic
 Advancement Center
- Small business grants
- Affordable housing project
- Emergency rental assistance



Countywide Equity Efforts

 Pilot Staff Affinity Groups



The Asian & Pacific Islander Staff

Affinity Group meet on the 3rd Wednesday of every month
from 12pm to 1pm.

Register today!



The Black Staff Affinity Group
will meet December 13 12pm to 1pm
After that 3rd Tuesday of every month from 12pm to 1pm.
Register today!



The Latinx/Latina/Latino Staff

Affinity Group meet on the 3rd Wednesday of every month from 12pm to 1pm.

Register today!





The LGBTQIA+ Staff Affinity Group will meet December 13 2pm to 3pm After that 3rd Tuesday of every month from 12pm to 1pm. Register today!



The Staff with Disabilities Affinity Group meet on the 3rd Wednesday of every month 12pm to 1pm. Register today!



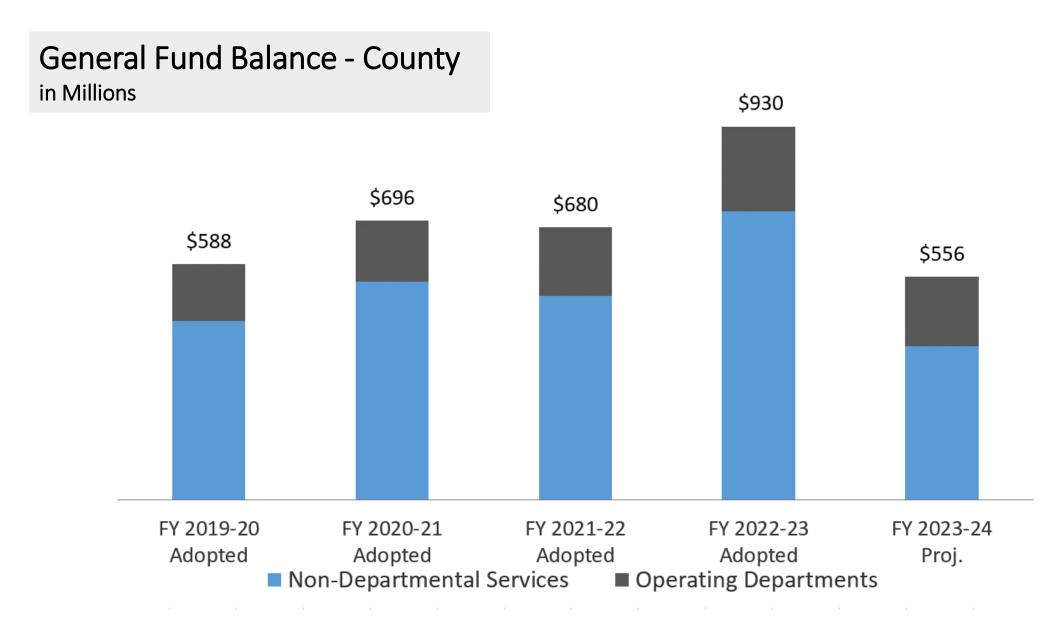
The White Equity Allies Affinity Group meet on the 3rd Tuesday of every month from 12 pm to 1pm. Register today!



Year End Fund Balance Projections

County of San Mateo Agencies by Fund	FY 2022-23 Budgeted Reserves	FY 2022-23 Est. Year-End Fund Balance	Variance
Operating Depts - General Fund			
Criminal Justice	47,031,749	64,198,537	17,166,788
Health Services	10,687,168	13,598,051	2,910,883
Social Services	38,871,980	44,534,913	5,662,933
Community Services	17,702,112	22,134,459	4,432,347
Admin-Fiscal	17,679,396	27,852,635	10,173,239
Subtotal Operating Depts - General Fund	131,972,405	172,318,595	40,346,190
Non-Departmental - General Fund	040 745 000	424 440 020	407 200 042
Non-Departmental Services	243,745,893	431,112,836	187,366,943
Subtotal Non-Departmental - General Fund	243,745,893	431,112,836	187,366,943
Non-General Fund			
Health Services	3,666,640	5,841,419	2,174,779
Community Services	166,799,794	229,868,687	63,068,893
Admin-Fiscal	18,442,080	24,878,082	6,436,002
Subtotal Non-General Fund	188,908,514	260,588,188	71,679,674
Total ALL Funds	564,626,812	864,019,619	299,392,807

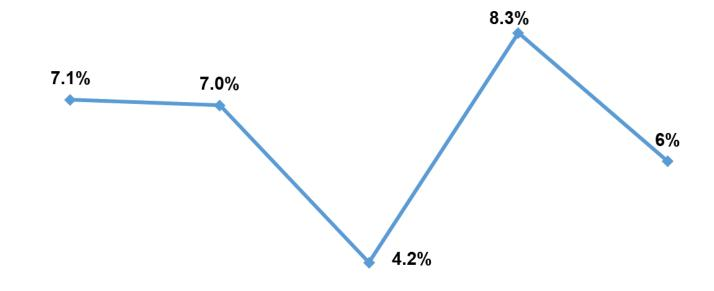
Budget Trends





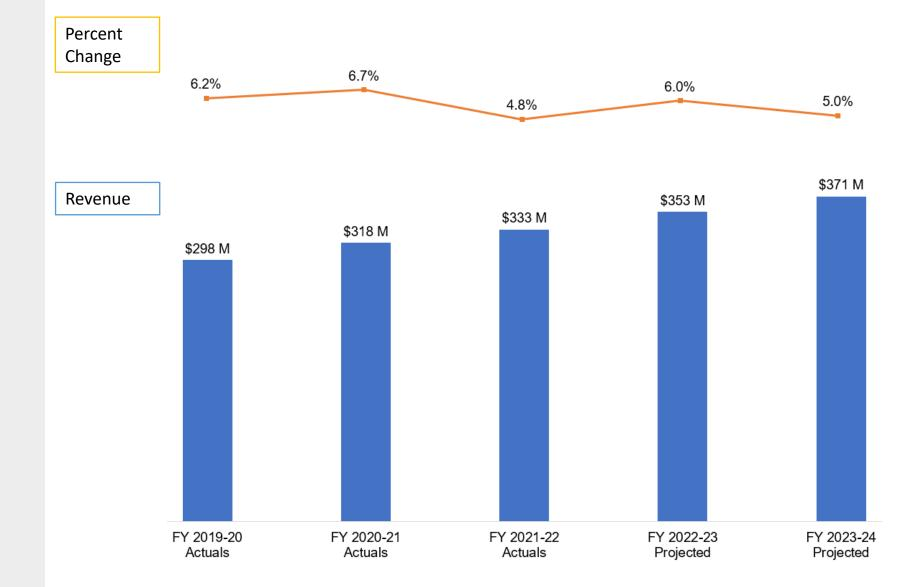
Property Tax (Roll Value)

Rate of Change in Net Combined Roll Value (Secured & Unsecured)



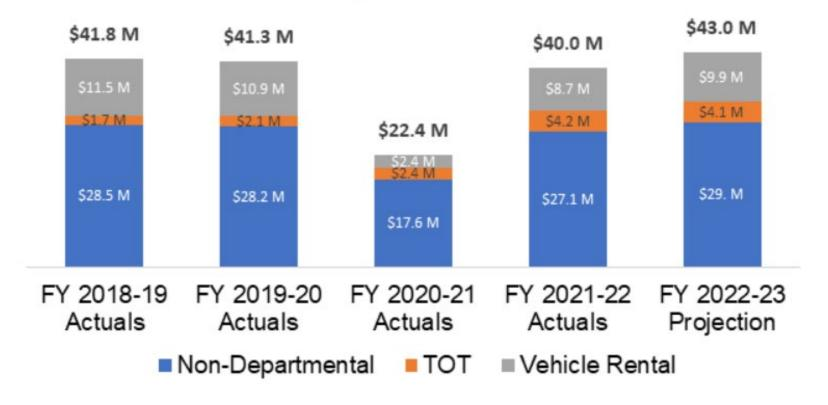


Property Tax (Revenue Collections)

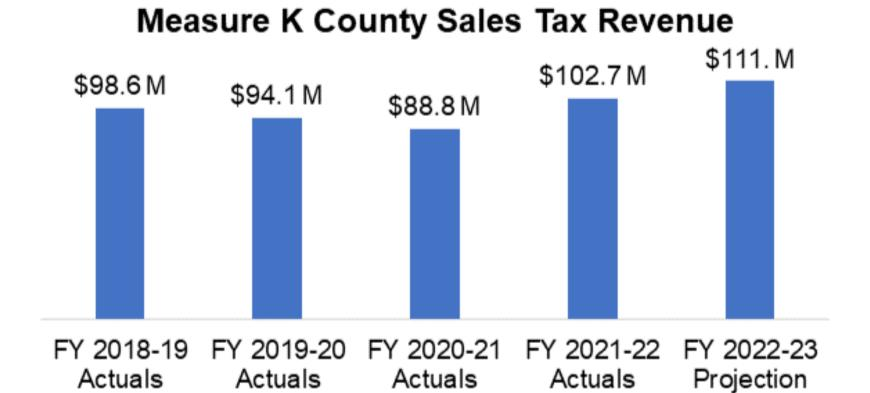



County Sales Tax Revenue Other Sources

Other County Sales Tax Revenue



County Sales
Tax Revenue
Measure K

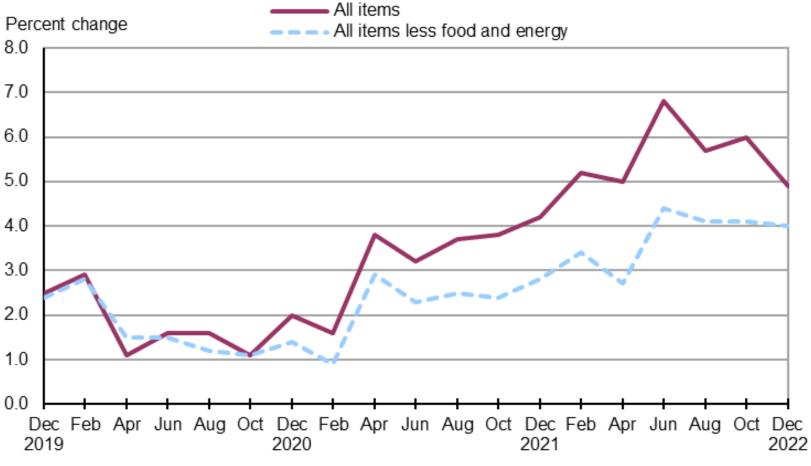




Local Economic Indicators

Inflation

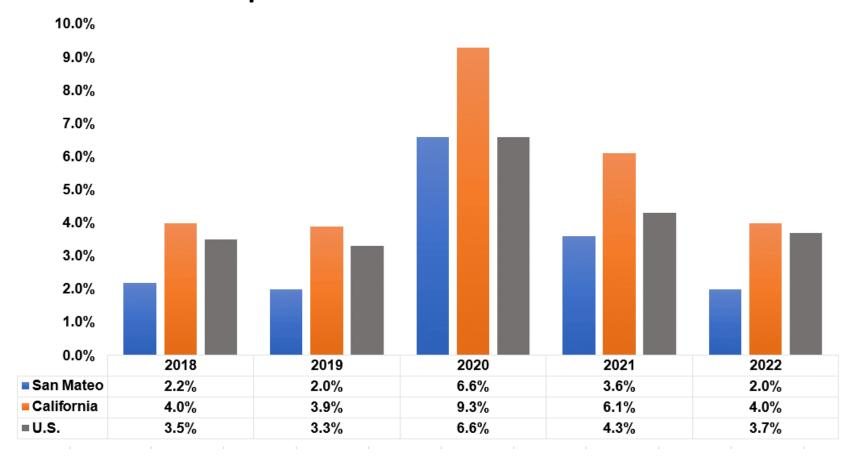
Chart 1. Over-the-year percent change in CPI-U, San Francisco-Oakland-Hayward, CA, December 2019–December 2022



Source: U.S. Bureau of Labor Statistics.


Unemployment

San Mateo County Unemployment Rate Compared to State and National Rate




Next Steps -Highlighted Initiatives

- (Homelessness) Working Together to End Homelessness Innovation Grant Pilot Programs
- (Equity) Inclusive Procurement, Diversity Supplier Study RFP
- (Equity) San Mateo County Intergovernmental Equity Convenings



Next Steps -Budget

- Measure K Allocations Late February/Early March
- June Budget Hearings Late June
- September Revisions/Adopted Budget –
 Late September





Recommendation

A. Accept the FY 2022-23 County Mid-Year Budget Update, including key revenue and expenditure projections and budget assumptions; and

B. Accept the Proposed Proposition 172 Maintenance of Effort Certification

COUNTY OF SAN MATEO



Thank You

